### Ci

### **Creating a Quiz**

1. Click on CREATE A NEW QUIZ

	<b>&gt;</b>				
X Menu QuIZIZZ	<b>Q</b> Find a Quiz	• Create a new quiz			
S soday_34325 View profile					
Create new quiz		What will you teach to			

?	Let's create a quiz!  Let's start by naming this quiz. Want to start a game instead?				
	Enter quiz name*				
Add quiz image	Language :	English ▼			
	Align quiz to state sta	andards			
	Cancel	Save			
	Don't worn	, you can make edits later.			

2. Fill in the quiz information.

Select state standards

Align quiz to standard

Cancel

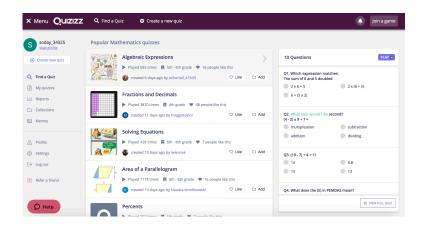
3. Select your learning standards.

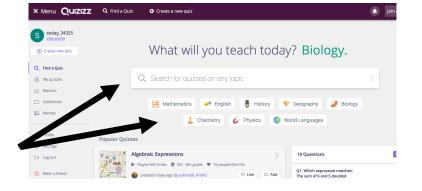
C.UIZIZZ editor	✓ All changes saved		EXIT	FINISH QUIZ
Create new question  New Quinza  PAGES  SUBSTI	er Q. Search from existing questions  Everything you need to create a perfect quiz.  - Select more than one correct answer - Add images as your answer options - Have 5 answer options in a question Learn more	Add quit image  Test   \$\$\text{\$\exititt{\$\texititt{\$\text{\$\text{\$\tex{\$\text{\$\text{\$\text{\$\text{\$\text{\$\text{\$\text{\$\text{\$\text{\$	ingu	

4. Create new questions or search for questions to add to your quiz.

### **Searching for Existing Quizzes**

1. Type topic in search window or click on subject tile.

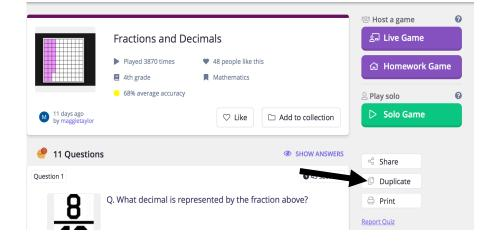




2.Click on each quiz to see a snapshot of questions on the

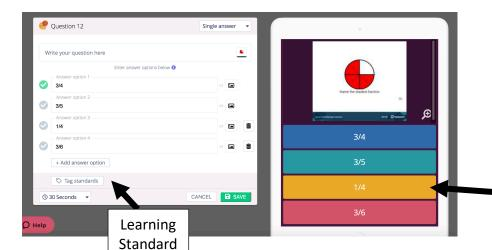


3.Once you find a quiz, click on DUPLICATE to make your own copy to edit.



### **Editing a Quiz**

1. After making a duplicate, click on EDIT



2. Edit existing questions.

≪ Share

**Edit** 

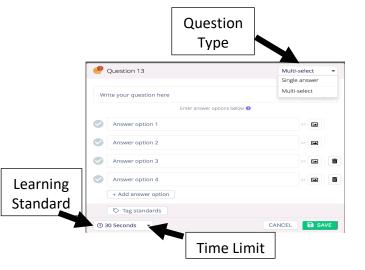
Print

m Delete

**Duplicate** 

Question Preview

3. Search for questions to add.

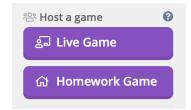


4. Create new questions.

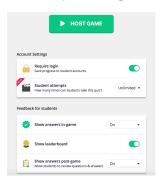


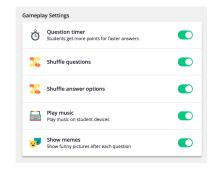
### **Assigning a Live Quiz**

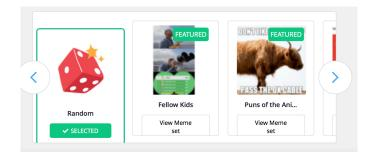
1. Click on LIVE GAME



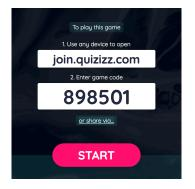
2. Select your game settings.

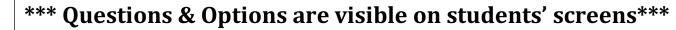






- 3. Click HOST game.
- 4. Students use code to join the game.
- 5. Click START to begin game play.

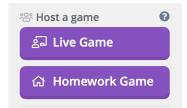






### **Assigning a Quiz for Homework**

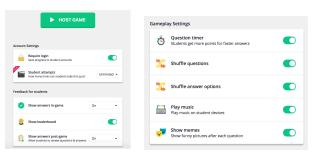
1. Click on HOMEWORK GAME

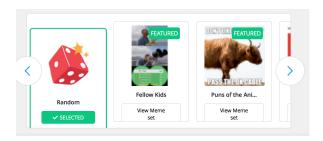


2. Set your assignment details.

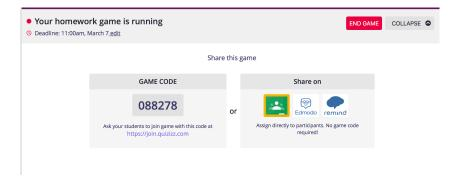


3. Select your game settings.



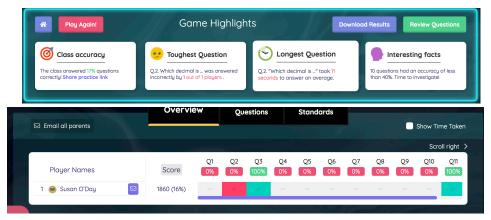


- 4. Click HOST game.
- 5. Select method to share the quiz.



#### **Analyzing/Sharing Quiz Data**

View Game Highlights & Game Overview



Quizizz: Fractions and	d Decimals					
Quiz started on: Wed 06, Mar 10:43 AM To	tal Attendance: 1 Averag	ge Score: 1860				
Questions		Clas	s Level		Player Level	
		orrect # Inc	correct #	Unattempted	Susan O'Day (Susan	
What decimal is represented by the fraction above?		0	0	1	No response	
Which decimal is represented by the fraction above?		0	1	0	0.032	
Which fraction does the grid represent?		1	0	0	6/10	
Which decimal does the grid represent?	Quizizz: F	ractions	and [	Decima	als	
	Quiz started on: W	ed 06, Mar 10:	43 AM Tota	I Attendanc	e: 1 Average Score: 1	860
	Players	Score	Acc	uracy	Started At	Info
	Susan O'Day (Susan O'Day)	1860	1	7%	Wed 06, Mar 10:45 AM	IP Address: 107.77.209.42 Mobile Safari on iPhone

View Game Data Spreadsheet



Share Data With Parent

Share p	rogress with Susan O'Day's pa
Enter Parent/Guardi	an email
Message (report linked in	
Hi, Today we used Quiz	zizz to review "Fractions and Decimals"
To see your child's p	progress, click below.
Regards,	
	<b>③</b> View Susan O'Day's report View Susan O'Day's report
	Cancel Send

Share	progress with parents/guardi				
✓ Player	Parent/guardian email address				
Susan O'Day	molly@weasleyfamily.com				
Today we used Quizizz	Message (report linked in email)  Today we used Quizizz to review "Fractions and Decimals"				
To see your child's progress, click below.  Regards,  Susan O'Day					
	Cancel <b>Send</b>				